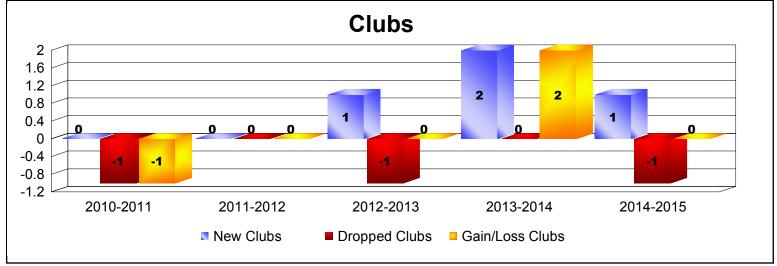
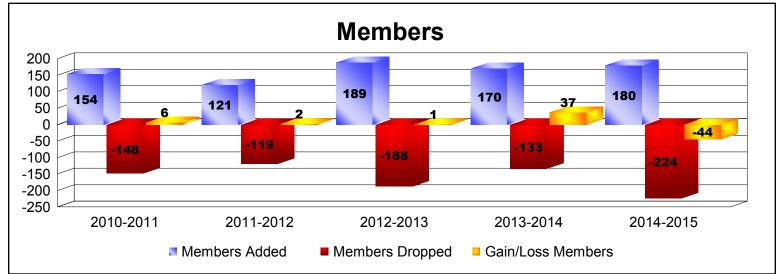
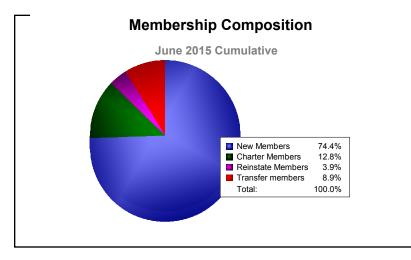
District LC 2

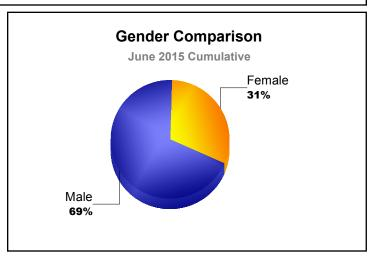
As of June 2015 Cumulative

Year	New Clubs	Dropped Clubs	Gain/ Loss Clubs	New Members	Charter Members	Reinstate Members	Transfer Members	Total Member Added	Total Members Dropped	Gain/ Loss Members
2010-2011	0	-1	-1	134	1	2	17	154	-148	6
2011-2012	0	0	0	114	0	1	6	121	-119	2
2012-2013	1	-1	0	156	20	7	6	189	-188	1
2013-2014	2	0	2	127	41	2	0	170	-133	37
2014-2015	1	-1	0	134	23	7	16	180	-224	-44
Average	1	-1	0	133	17	4	9	163	-162	0









MBR0065 Page 1 of 1 7/23/2015 9:08:19AM